SHAPES AND MAPS

6.

A. Count and write the number of straight and curved edges in each shape.



4.

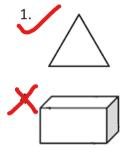


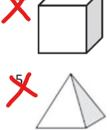


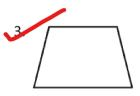
	Straight edges	Curved edges		Straight edges	Curved edges
1.	2	2	4.	5	0
2.	0	2	5.	3	l
3.	2	2	6.	2	2

5.

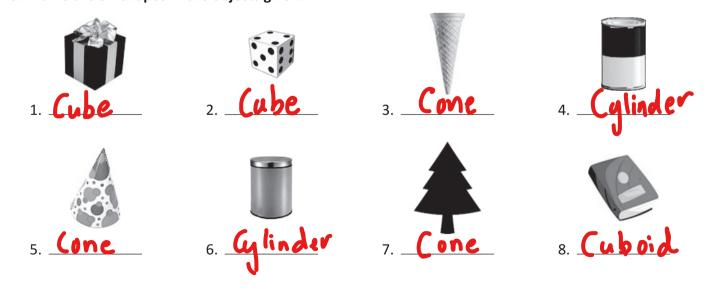
B. Tick (\checkmark) the 2D shapes and put a cross (\times) on the 3D shapes.











D. Complete the tiling by colouring the tiles suitably

